Parks –Quantity SEAC

A	В	С	D	E	F	G
Park Typology Area (ha)	Total Area	Central	North Central	North West	South Central	South East
Flagship	1305.79	1.73	505.77	726.62	40.43	31.24
CG1	278.31	7.56	75.33	81.12	48.44	65.86
CG2	438.13	4.12	130.21	131.73	126.64	45.43
Total Park Area	2022.23	13.41	711.31	939.47	215.51	142.53
Total Land Area	11764	960	3294	3196	2003	2311
Park Typology % Area	Total DCC	Central	North Central	North West	South Central	South East
Flagship	11.10	0.18	15.35	22.74	2.02	1.35
CG1	2.37	0.79	2.29	2.54	2.42	2.85
CG2	3.72	0.43	3.95	4.12	6.32	1.97
Total	17.19	1.40	21.59	29.40	10.76	6.17
Population (Census 2016)	Total DCC	Central	North Central	North West	South Central	South East
Population	554554	72982	131445	119886	109065	121176
Flagship (m²/pers.)	23.55	0.24	38.48	60.61	3.71	2.58
CG1 (m²/pers.)	5.02	1.04	5.73	6.77	4.44	5.44
CG2 (m²/pers.)	7.90	0.56	9.91	10.99	11.61	3.75
Total (m²/pers.)	36.47	1.84	54.11	78.36	19.76	11.76
	1	1		1	 1 1	

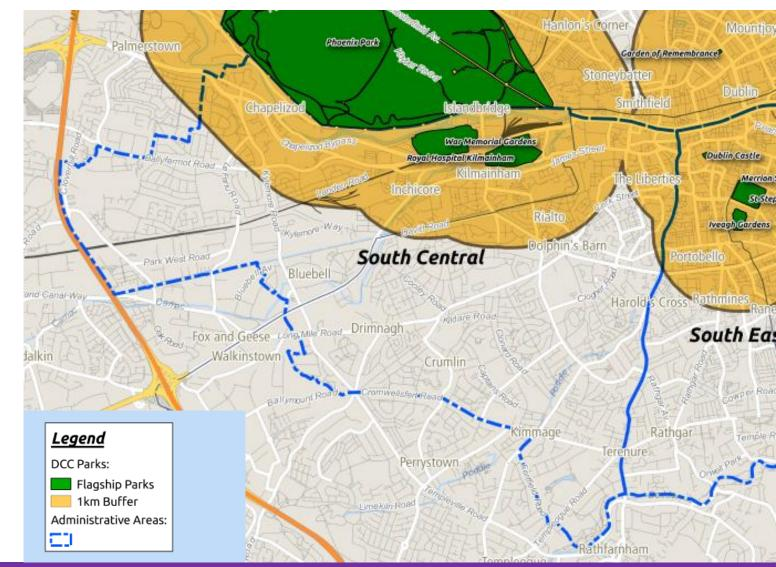
10.7%

= 19.7m₂/ - person

4 Resources and Services

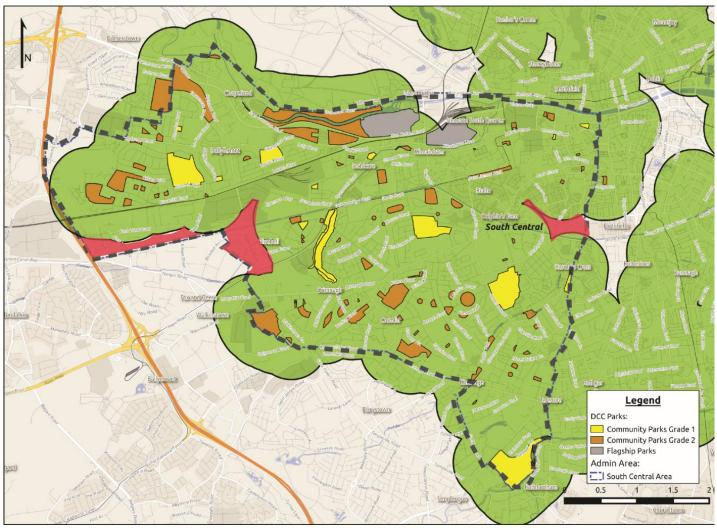
Parks -Access

Access to Flagship Parks



4 Resources and Services

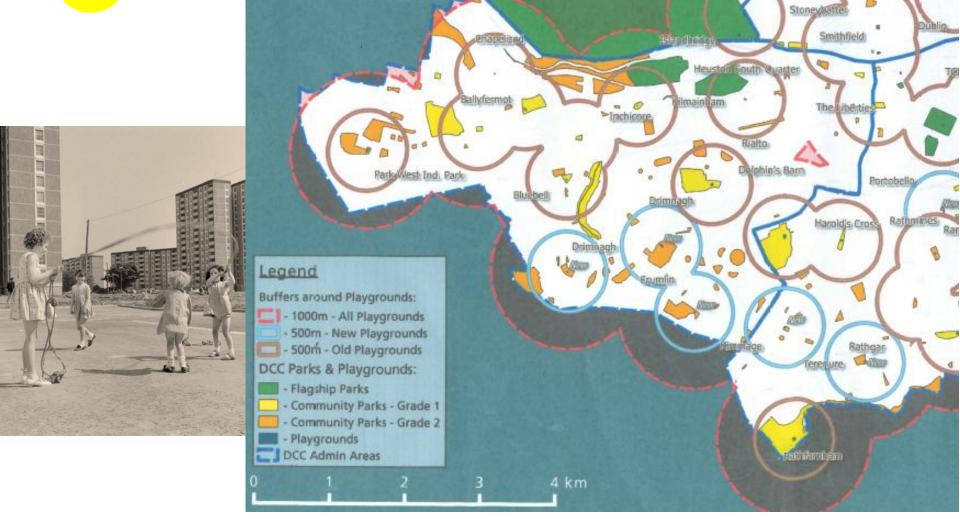




Access to Community Grade Parks

4 Resources and Services

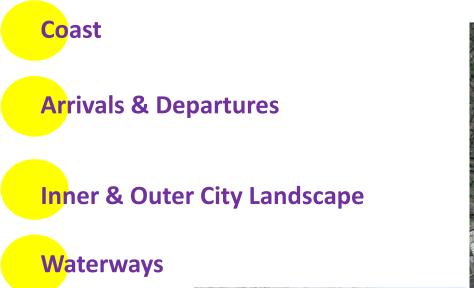




4 Resources and Services



4 Resources and Services









5 City Landscape Plan



Short, medium and long-term actions



6 Implementation



- •To prepare proposals for Liffey Vale
- •To develop a new park at Bridgefoot Street
- •To continue to implement proposals from the Liberties Greening Strategy
- •To develop a skate-park at Le Fanu park
- •To review Le Fanu park for potential as a Flagship park

